



MULTIFUNCTION METER PREMIUM POWER & ENERGY AVH 16

APPLICATIONS

Energy Management System

DG Set Panels

LT / HT Panel

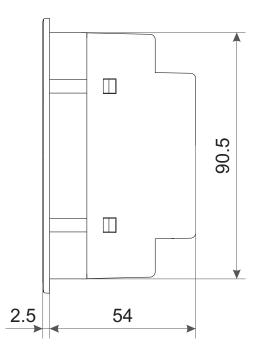
Power Control Center Panels

Motor Control Center Panels



Mechanical Dimensions Body Dimensions

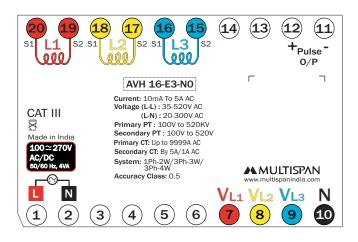




FRONT VIEW

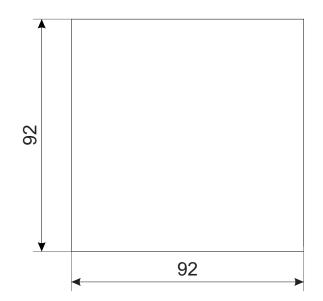
All dimensions are in mm

Connection Diagram



RIGHT SIDE VIEW

Panel Cutout



AVH-16 MULTI FUNCTION METER PREMIUM POWER & ENERGY



Proper conclusion about energy consumption and power quality can only be made through measurements that extend beyond the feed point. To locate disturbances or energy wasters, data must be recorded at multiple points in the network, the granularity (resolution) of the measurement is key. The new AVH series is an ideal solution for this task. It is suitable for measuring and controlling electrical variables, energy consumption as well as monitoring the power quality parameters, such as harmonics. It is used in energy distribution systems, for example, to record cost centres and monitor thresholds.

Harmonics Measurement

- THD measurement For Voltage And Current, Up to 32 Harmonic.
- Individual Harmonics up to 32 order For Voltage.
- Individual Harmonics up to 32 order For Current.

Demand Measurement

- For Active Power.
- For Apparent Power.
- Display Of Minimum and Maximum Values.

Complete Energy Measurement

- Import Active Energy.
- Export Active Energy.
- NET Active Energy.
- Total Active Energy.
- Total Apparent Energy.
- Import Reactive Energy.
- Export Reactive Energy.
- Lag & Lead Reactive Energy.
- Total Reactive Energy.



Input			Output		
Direct Voltage	Vo	ltage 20 To 300V AC (L-N)	Pulse Output		Voltage :- External 24V DC Current Capacity :- 25mA Pulse width - 50 to 500ms
Direct Voltage		35 TO 520V AC (L-L)			
Current			Auxiliary power supply		
Secondary Cur	rent AC	10mA to 5Amp AC	Power Supply		100 to 270V AC/DC,50/60Hz
Primary PT		100V to 520KV	Burden		4VA
Secondary PT		100V to 520V	Compliance for Isolation		Between Power Supply and all Inputs is tested at 2KV for 1 minute
Primary CT		Up to 9999A			
Secondary CT		By 5A/1A			
Voltage THD%		Up to 32 Level	Environmental Characteristics		
Current THD%		Up to 32 Level	Working Temperature		0 to 55°C
Sampling Rate		164 Sample / Cycle	Storage Temperatu		0 to 55°C
			Relative Humidity	iie	95% RH Non-condensing
			Warm up time		5 minutes
Meter type			wann up une		5 minutes
$1\Phi^{2W}/3\Phi^{4W}/3\Phi^{3W}$ (Selectable)			Mechanical Characteristics		
10211/0	54 117		Mounting Type	_	Panel Mount
			Dimension (HxWxD)	mm	101 x 101 x 54
Display, Keys & LED			Panel Cutout (HxW) r	nm	92 x 92
Display	Upper Lower	8 Digit 1 Line 7 seg 0.4" 4 Digit 3 Line 7 seg 0.4"	Material Enclo	Front osure	Polycarbonate (PC) ABS
Кеу	Lower	PORG, VAF, P, E, & THD	Terminal Screw Size		M3.5
			Screw Torque (N.m)		0.5
			Wire Gauge (AWG)		26-14
Measurement Accuracy			Weight (Approx) gms	5	Unpacked : 282 Packed : 337
Accuracy		Class 0.5	Accessories		1 Pair of Mounting Clamps